

Differential pressure switch

For monitoring overpressure, vacuum and differential pressure of air or other non-combustible, non-aggressive gases for both HVAC and energy management applications. With setpoint adjustment and automatic reset.

Technical data sheet





01APS-1

Type Overview

Туре	Measuring range pressure [Pa]	Repeating accuracy	Switching differential [pressure]	Burst pressure
01APS-10R	20300	±5%, min. ±5 Pa	10 Pa	10 kPa
01APS-10U	50500	±2.5%, min. ±5 Pa	20 Pa	10 kPa
01APS-101	2001000	±1%, min. ±5 Pa	100 Pa	10 kPa
01APS-104	5002500	±1%, min. ±5 Pa	150 Pa	10 kPa
01APS-105	10005000	±1%, min. ±5 Pa	250 Pa	10 kPa

Technical data		
Electrical data	Electrical connection	Terminals for wire 0.51.5 mm ²
	Cable entry	Cable gland with strain relief Ø510 mm
Functional data	Application	Air
	Output signal switch note	Contact current max. 1.0 A (0.4) / AC 250 V
	Service life	Min. 1'000'000 switching operations
Measuring data	Measured values	Differential pressure
	Measuring fluid	Air, non-combustible and non-aggressive gases
	Long-term stability	≤±15% deviation over 250'000 operations/ cycles acc. EN1854
Materials	Housing	Bottom Part: PA 6.6 Top Cover: PS
Safety data	Ambient humidity	Max. 95% RH, non-condensing
	Ambient temperature	-2085°C [-5185°F]
	Fluid temperature	-2085°C [-5185°F]
	Storage temperature	-4085°C [-40185°F]
	EU Conformity	CE Marking
	Certification IEC/EN	IEC/EN 60730-1
	Degree of protection IEC/EN	IP54
	Degree of protection NEMA/UL	NEMA 13
	Low voltage directive	CE according to 2014/35/EU
	Quality Standard	ISO 9001





Safety notes



This device has been designed for use in stationary heating, ventilation and air-conditioning systems and must not be used outside the specified field of application. Unauthorised modifications are prohibited. The product must not be used in relation with any equipment that in case of a failure may threaten humans, animals or assets.

Ensure all power is disconnected before installing. Do not connect to live/operating equipment.

Only authorised specialists may carry out installation. All applicable legal or institutional installation regulations must be complied during installation.

The device contains electrical and electronic components and must not be disposed of as household refuse. All locally valid regulations and requirements must be observed.

Installation notes

Recommended installation positions

The specifications for the switching pressure refer to a vertical installation position, which is also recommended with downward pressure connections. For horizontal installation position with upwards directed AMP connecting lugs, the switching point is approx. 20 Pa higher.

It is not permitted to mount the pressure switch upside down!

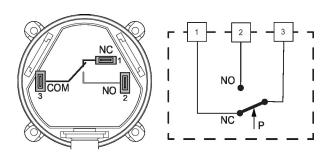
Scope of delivery

PVC tube 2 m 2 x Pitot tubes (plastic) Screws

Accessories

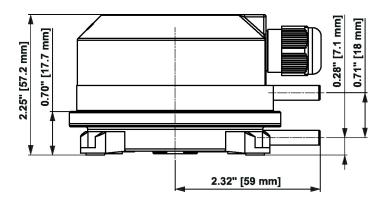
Optional accessories	Description	Туре
	Mounting bracket L form for 01APS, Metal	A-22AP-A06
	Mounting bracket S form for 01APS, Metal	A-22AP-A07
	Cable entry, M20x1.5, for 01APS, Multipack 10 pcs.	A-22AP-A11.1
	Duct connector kit for 01APS, Multipack 50 pcs.	A-22AP-A05.1
	Pitot tube, Plastic, L 80 mm, Tube connection 6 mm for 01APS,	A-22AP-A09.1
	Multipack 90 pcs.	

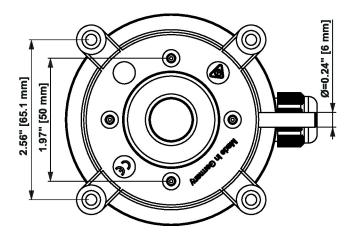
Wiring diagram





Dimensions





Туре	Weight
01APS-10R	0.12 kg
01APS-10U	0.12 kg
01APS-101	0.12 kg
01APS-104	0.12 kg
01APS-105	0.12 kg